

### **BUY TO LET TAX GUIDE**

**Expert advice** 

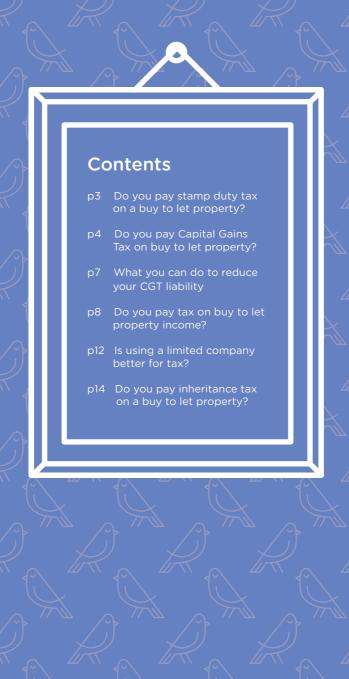
### FROM START TO FINISH













## Do you pay Stamp Duty tax on a buy to let property?

Yes. Stamp duty (or Stamp Duty Land Tax (SDLT) to give it its full name) is payable on a buy to let property. The amount varies depending on the price of the property.

The current rates of stamp duty are:

- · No tax on the first £125.000
- 2% on the portion up to £250,000
- 5% on the portion up to £925,000
- 10% on the portion up to £1.5 million
- 12% on everything over that

These rates are correct up to 1st April 2016 when new rates will apply to additional properties such as second homes and buy to let properties

From 1st April 2016 the SDLT rates are as follows:

- 3% tax on the first £125.000
- 5% on the portion up to £250,000
- 8% on the portion up to £925.000
- 13% on the portion up to £1.5 million
- 15% on everything over that

Therefore on a property bought for £350,000 Stamp Duty of £7,500 would be payable before 1st April 2016 and £18,000 from 1st April 2016.

Anyone buying a second property that isn't their main residence will be caught up in these new changes. This will include holiday lets and buying a property for children if the parents leave their name on the title deeds

The autumn statement indicated that the government is considering an exemption from the higher SDLT rates for companies owning 15 or more properties.

Stamp duty has to be paid within 30 days of completion of the purchase of the property although is usually paid by the solicitor on completion.

The amount of Stamp Duty paid is deductible from any capital gains you might make when the property is sold.

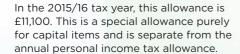
These rules are awaiting confirmation in the March 16th 2016 budget.



# Do you pay Capital Gains Tax on buy to let property?

Yes, if you sell the property for more than you paid for it after deducting costs such as stamp duty and estate agent/solicitors fees. By making a profit, you are essentially 'gaining capital', and so the tax applies. However, as an individual you get an annual allowance to set against any gain.





If the gain is greater than the £11,000 allowance, you will pay tax at a rate of either 18% or 28% on that profit depending on the amount of income and capital gains you have.







## What you can do to reduce your CGT liability

## There are legitimate ways to reduce the amount of Capital Gains Tax (CGT) payable

- A loss made on the sale of a buy to let property in previous years
- Solicitor fees
- · Estate agent fees
- · Costs of advertising the property for sale
- Stamp duty
- · Any expenditure on 'capital' items

### These expenses can be deducted from your capital gain.

There are also certain tax reliefs available. For example if the property was previously your main residence, the gain may be reduced.

Like income tax, any gain is declared on your Self Assessment tax return. The tax is therefore payable by the 31st January in the year after the tax year in which the property was sold.

(E.g. if a property was sold on 4th May 2015 it is in the tax year to 5th April 2016 so the tax is payable by 31st January 2017.)

However, from April 2019, any tax payable on the profit of the sale of the property will be payable within 30 days of the date the property is sold.





### Do you pay tax on buy to let property income?

### Yes. The income you receive as rent is taxable.

You need to declare any rent you receive as part of your Self Assessment tax return. The tax on your income is then charged in accordance with your income tax banding (20% for basic rate taxpayers, 40% for higher rate, and 45% for additional rate). However, you can minimise the tax you have to pay by deducting certain 'allowable expenses' from your taxable rental income.

#### Allowable expenses include:

- Interest on buy to let mortgages and other finance charges (but see below)
- · Council tax, insurance, ground rents etc
- Property repairs and maintenance
   however large improvements sur
  - however large improvements such as extensions etc will not be income tax deductible. They will be added to the cost of the property when it is sold and be deductible against any capital gain.
- Legal, management and other professional fees such as letting agency fees.
- Other property expenses including buildings insurance premiums

The 2015 Summer Budget has reduced the amount of tax relief that is available for interest on buy to let mortgages from April 2017.

Prior to April 2017, tax is payable on your net rental income after deducting allowable expenses including mortgage interest. This meant that landlords paying higher (40%) or additional (45%) rate tax could claim tax relief at their highest rate.

However, from April 2020 tax relief can only be reclaimed at the basic rate (20%), whatever rate of tax the landlord pays.

The rules are being phased in over 4 years commencing April 2017.



### Worked example of interest deduction new rules

- House is bought for £300.000
- 80% mortgage is taken for £240,000
- Mortgage interest assumed at 4.5% annual mortgage interest is £10,800
- Rental yield is assumed at 5%, annual rent is £15.000



#### Basic rate taxpayer

	2016-17	2017-18	2018-19	2019-20	2020+
Annual rental income	15,000	15,000	15,000	15,000	15,000
Mortgage interest payable	(10,800)	(10,800)	(10,800)	(10,800)	(10,800)
Reduction in mortgage interest allowance*		2,700	5,400	8,100	10,800
Total rental income on which tax is payable	4,200	6,900	9,600	12,300	15,000
Tax at 20%	840	1,380	1,920	2,460	3,000
Tax relief at basic rate - 20% of the reduction in mortgage interest allowance		(540)	(1,080)	(1,620)	(2,160)
Total tax payable	840	840	840	840	840

\*The reduction in mortgage interest allowance is 0% in 2016-17, 25% in 2017-18, 50% in 2018-19, 75% in 2019-20, 100% in 2020 and beyond

A basic rate tax payer on the face of it will not pay any more tax under the new rules, but that's not the whole story.

The new rules change the way income is calculated. Income is now before deduction of any mortgage interest. In the above example, in 2016-17 (before the new rules), your income was £4,200. In 2020 your income is deemed to be £15,000.

For example, if a person has £35,000 of employment income and rental income of £15,000 and mortgage interest is £10,800.

- Under the old rules the net profit of £4,200 and £35,000 employment income would all be taxed at the lower rate of 20%.
- Under the new rules, from 2020, the income from rental of £15,000 and employment income of £35,000 would even after the personal allowance take the taxpayer into the higher rate tax bracket of 40%. (currently income greater then £42,385).

This increase in income could also affect claims for Child Benefit and Income Tax Credits.

### Higher rate taxpayer

	2016-17	2017-18	2018-19	2019-20	2020+
Annual rental income	15,000	15,000	15,000	15,000	15,000
Mortgage interest payable	(10,800)	(10,800)	(10,800)	(10,800)	(10,800)
Reduction in mortgage interest allowance*		2,700	5,400	8,100	10,800
Total rental income on which tax is payable	4,200	6,900	9,600	12,300	15,000
Tax at 40%	1,680	2,760	3,840	4,920	6,000
Tax relief at basic rate - 20% of the reduction in mortgage interest allowance		(540)	(1,080)	(1,620)	(2,160)
Total tax payable	1,680	2,200	2,760	3,300	3,840

<sup>\*</sup>The reduction in mortgage interest allowance is 0% in 2016-17, 25% in 2017-18, 50% in 2018-19, 75% in 2019-20, 100% in 2020 and beyond

The tax impact of the new interest deduction rules will be a significant increase to the tax bill for higher rate taxpayers. In 2020, a higher rate tax payer would pay £2,160 more tax.







### Is using a limited company better for tax?

There is no simple answer. It depends on a number of factors such as how many properties you hold, whether you need the income quickly and how long you want to hold the properties for and your individual circumstances.

Limited companies are not affected by the new Mortgage interest relief restriction coming in from April 2017. Interest for limited companies is classed as a business expense and fully deductible against income.

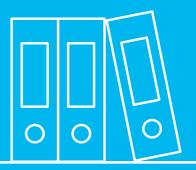
Companies pay corporation tax at a fixed rate irrespective of the size of the profits. The Corporation Tax rate is currently at 20% reducing to 18% in 2020.

This makes the tax rate very attractive compared to 40% for higher rate tax payers and 45% for additional higher rate taxpayers.

The question is how the money in the company is passed to the individual.

If the money is taken out of the company as a dividend, then from April 2016 only the first £5,000 of dividend income is tax free. Any dividends taken out in excess of this will either be charged at 7.5% for a basic rate taxpayer 32.5% for a higher rate taxpayer or 38.1% for an additional higher rate taxpayer. This tax is after the corporation tax at 20% has been paid.

The money could be taken as a salary, however the company would have to operate PAYE and pay Employers National insurance contributions on any salaries paid. This usually in most circumstances works out more expensive than paying dividends.




Companies do also not benefit from the annual allowance of £11,100 against capital gains. So extracting the money for a sold buy to let property could be less tax efficient than holding the property as an individual. As you have to pay the 20% corporation tax on any gain, no annual allowance is given and you have to pay tax on extracting the money from the company, whereas even a higher rate taxpayer only pays 28% on any gain from the sale of a buy to let as an individual.

Companies also have to prepare accounts to be filed with company's house, prepare and file corporation tax returns which can be more onerous than self-assessment returns

Interest rates charged on mortgages to companies have historically been higher than to individuals so further investigation of the comparison of the rates charged should be considered alongside the tax implications.

Transferring a current buy to let property into a limited company can trigger stamp duty and capital gains tax charges at the time of transfer so advice should be sought before undertaking such a transaction.

Due to the complexities of this area it is essential that you seek proper professional advice.





## Do you pay inheritance tax on a buy to let property?

Yes, Inheritance Tax is payable on buy to let properties but the amount changes depending on your circumstances.

A buy to let property that you own will form part of your estate for Inheritance Tax purposes.

#### It works like this:

If you're operating as a sole landlord - with the buy to let mortgage in your name as an individual and your estate entirely owned by you alone - then you're liable to inheritance tax if your property value less any outstanding mortgage (or combined value of your estate) exceeds £325,000.

If you're in this with a married or civil partner, then you each have a threshold of £325,000 so the inheritance tax kicks in at £650,000.

Anything above these amounts is taxed at 40%.

Inheritance tax planning is complex and definitely something that should be discussed with an expert tax or financial adviser.



#### Disclaimer

The information provided in this booklet is of a general nature. It is not a substitute for specific advice on your own circumstances. You are recommended to obtain specific professional advice from a tax and legal adviser before you take or refrain from any action. Whilst we endeavour to use reasonable efforts to provide accurate, complete, reliable, error free and up-to-date information, we

The information can only provide an overview of the regulations in force at the date of publication, and no action should be taken without consulting the detailed legislation or seeking professional advice.

The Stamp duty information is subject to final amendment and confirmation in the budget on 16 March 2016.





Get in touch and we'd be happy to help with expert buy to let mortgage advice.

Call us free from your mobile or landline 0800 923 4018







